

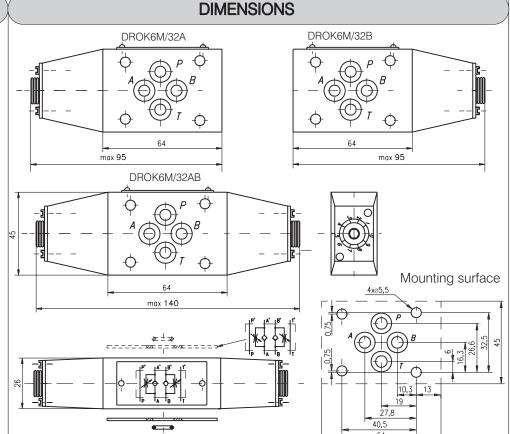
THROTTLE CHECK VALVE

DROK6M/32-..

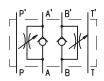
List: DROK6M-1-June 2012

DESCRIPTION

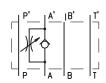
- ✓ Adjustable throttles with check valves for modular mounting-DROK6M/32-...
- ✓ The throttle check valves limit the flow by adjustable throttling spool at one direction, and allow free return passing through the other.
- ✓ Mounting surface CETOP3 (NG6)



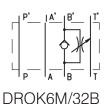
SYMBOL



DROK6M/32AB



DROK6M/32A



DROK Adjustable throttle with check valve

Nominal bore 6mm. Modular mounting

Rated pressure: Valve location:

up to 320 bar.-32

at line A - A at line B - B

at line A and B - AB

TECHNICAL DATA

ORDERING CODE

Weight	DROK6M/32A and DROK6M/32A	0,650 kg
	DROK6M32/AB	0,810 kg
Max. Pressure		320 bar
Rated flow ($\Delta p=3.5$ bar.)		20 I/min
Cracking pressure (for check valve)		0,2 bar
Working liquid-hydraulic oils with characteristics:		
-viscosity		10400 cSt
-degree of filtration		0,025 mm
-temperature		-20+80°C

We reserve the right to change specifications without notice.

www.caproni.bg

DROK6M-1-June 2012